
ELVIQL



INNOVATIVE TECHNOLOGIES_ ELVIAL PRE-ANODIZING 2IN1_ ELVIAL I² INSULATION TECHNOLOGY_ BE DIFFERENT.

ICONIC STATEMENT.

ICONIC SYSTEMS ARE SO

CAREFULLY CRAFTED THAT

EXPERTS IDENTIFY THEIR QUALITIES

AND NON-EXPERTS SIMPLY ENJOY

THE BENEFITS.

WE HAVE ENVISIONED THIS

COLLECTION OF SYSTEMS TO BE

THE PINNACLE OF OUR

COLLECTIONS.

INDUSTRIAL LOOKS AND

TRANSPARENT GLASS SCREENS

ARE UPENDED BY OUR FLAT

DESIGN ELEMENTS AND MINIMAL

INNER FACE WIDTHS.

SOLUTIONS THAT BLUR THE

BOUNDARIES BETWEEN INTERIORS

AND EXTERNAL ENVIRONMENTS

WITH THE FORMER JUXTPOSING

THE LATTER.

UNIQUE DESIGN IS COMBINED WITH

TECHNOLOGY THAT STANDS OUT

OFFERING TO ARCHITECTS THE

FREEDOM TO DESIGN

IMAGINATIVELY AND DELIVER

PROJECTS WITH UNPARALLELED

CHARACTER.

BE INSPIRED WITH NO BORDERS NOW. BE INSPIRED. BE FREE.

ICONIC W77 AI²

You need the maximum freedom

with no compromises; to design and realize your

ideas on demanding projects,

when quality standards and design come first.

STARTING FROM

// <u>classic linear</u> sections

// to minimal easy-access blind sash

typologies [BS]

// to window wall constructions with

linear or steel look design.

Iconic W77 Al² offers you

endless solutions in both

European groove mechanism [CE] and

Multilock groove mechanism.

ONE SYSTEM. ENDLESS SOLUTIONS.



ICONIC W77 AI²_BS

When Steel Contours & Minimal design is what you are looking for your windows, the Iconic W77 AI²_BS edition fits you the most.

Iconic W77 Al².ML_BS | for Multilock groove mechanism | Iconic W77 Al².CE_BS | for European groove mechanism [CE]

Blind Sash typologies

Windows,

Balcon doors,

Window Walls

ICONIC W77 AI2

Elegant though robust. Maximize your openings as Iconic W77 Al² can support up to 200kg sash weight.

Iconic W77 Al².ML | for Multilock groove mechanism Iconic W77 Al².CE | for European groove mechanism [CE]

Classic Linear typologies

Windows, Balcon doors,

Window Walls



Iconic W77 AI² BS

With the blind sash you get much more than meets the eye.

Streamlined minimal looks meet well engineered energy efficiency.

Who would have thought that something so elegant is packed with technologies.

06 THE BS EDITION | CONIC W77 AI².ML_BS





FREE DOM

Freedom for creativity and excellence in implementation.

The sleek contours prove to be an aesthetic asset for constructions that need to make a statement or for private small scale buildings that need to make their users feel like home.

08 THE BS EDITION | ICONIC W77 AI².ML_BS



VI EW

Open a whole new world of possibilities.

The system that allows for streamlined minimal looks and unique architectural creations.





LU XU RY Design and exceptional functionality come together with our most advanced technologies for performance and security.

We did our best. Now it's your turn.

12 THE BS EDITION | ICONIC W77 AI².CE_BS

Iconic W77 AI²

There are times that you need something special. But 'special' is not always synonymous to 'unique'.

Special is about <u>flexibility</u>, <u>versatility</u> and <u>adaptability</u> to any scale and circumstance.

It is not about compromise

It is about putting your vision in the right frame and reaping the benefits.

14 THE CLASSIC LINEAR EDITION | ICONIC W77 AI².ML



MI NI MAL

Defy scale and circumstance with this flexible and adaptable solution.

Create and develop the constructions that will truly make a difference.



SI GN

Our Iconic W77 AI² stands out perfectly for whatever interior style you want.

A wide range of colors and textures, enabling to choose your favourite one.

18 THE CLASSIC LINEAR EDITION | ICONIC W77 AI².CE



INS PIR ATION

Ratio and proportion are our favourite game. We take extra meticulous care of design, so your versatile solution is aesthetically impeccable, as well.

Attention to Details.

An ingenuous take on elegance.

The precise lines, slim contours and attenuated particulars that make the Iconic collection aesthetically exceptional are present in this solution.

Put your creativity to work to see what it can do for you.



UNOBSTRUCTED TRANSIT

Open passage thanks to just 20mm height frame. Ideal for PWD and children.



thanks to the application of a specially designed frame. Ideally featured to the application of a hidden tilt and turn mechanism.



MAXIMUM VIEW

The conjunction of sashes never looked sleeker. The integrated adjoining profile minimizes the central vertical profile view to just <u>78mm</u>.



FIRM & MINIMAL

Specially designed T - profiles with inner reinforcement upping of just 10mm, ideal for sturdy constructions with wide openings, consistent with modern architectural trends.



INDUSTRIAL DESIGN WINDOW WALLS

This exclusively developed and uniquely designed collection of profiles allows you to create window walls with an exemplary industrial look and feel.

22 23

Extra Features.

Form follows function, they said.

We glorified form by concealing the functional components.

Hinges to open or tilt that go undetected.







Extra Features.

Handles so sophisticated that render grace to industrial design.

COLORS







AVAILABLE IN ML EDITIONS



AVAILABLE IN <u>CE</u> EDITIONS



COLORS








26


The TECHNOLOGY

SUPERIOR THERMAL INSULATION




ELVIAL I² _ INNOVATIVE INSULATION TECHNOLOGY

The Innovation ELVIAL I² Technology is applied to all system profiles. This way, an extra insulation zone is created in the middle chamber of the profile, boosting the system's energy performance by up to 38%.



WIDE INSULATING BARS 42mm

Wide insulating bars of 42mm with glass fiber re-inforcement 25%, are applied to all system profiles, adding extra thermal insulation and extra rigidity.




CO-EXTRUDED GASKETS

Co-extruded gaskets are used in the central and perimetrical area of the window, whilst low density polyethylene is applied below the glazing area, optimizing the isothermal flows.

LOOKING FOR THE BIG PICTURE

We are committed to an ambitious policy aimed at limiting the direct and indirect impacts of our activities on the environment, throughout the life cycle of our products. ELVIAL always sets more ambitious targets for reducing environmental pollution and aims to help its customers reduce emissions through greener aluminum products.

ADVANCED SEALING SYSTEM




OPTIMAL 3-LEVEL SEALING

Optimal 3-level waterproofing with specially designed EPDM and co-extruded gaskets.



EPDM CORNERS

Special vulcanized EPDM corners ensuring maximum sealing at edge corners of the window, even at extreme weather conditions.



EPDM ADJOINING PROFILE END CUP

The EPDM adjoining profile end cup ensures excellent waterproof performance, even on double sash typologies.

GOALS WE ACHIEVE:

- // We have the right suppliers suppliers dedicated to responsible practices and innovative ways in order to reduce carbon footprint.
- We're committed to the highest standards in aluminium recycling, and always looking for new opportunities through investment, technology and innovation.
- We drive to minimize waste in every possible way.
 From the materials we purchase to the aluminium we use, the goal is always zero waste.
- We implement a certified environmental management system (ISO 14001).


29

The **ENERGY LEVELS**

Different conditions in environment and climate demand tailored solutions.


There are four energy level variables to this product so you can devise the best answer to any demand.

LEVEL 1 | Uf: **≥1.8** W/m²K




BASIC

LEVEL 2 | Uf: **≥1.1** W/m²K




ELVIAL I² _ INNOVATIVE INSULATION TECHNOLOGY

LEVEL 3 | Uf: **≥0.93** W/m²K



ELVIAL I² _ INNOVATIVE INSULATION TECHNOLOGY FOAMED EPDM GASKET INSULATION

LEVEL 4 | Uf: **≥0.88** W/m²K



ELVIAL I² _ INNOVATIVE INSULATION TECHNOLOGY FOAMED EPDM GASKET INSULATION POLYETHILENE INSULATION

The IDENTITY

It's a feeling. It's precious. What should be kept outside -noise, water, wind- is kept outside. What's inside is safe and sound. This is where we set our boundaries and keep them intact.

The performance of ICONIC W77 Al² on all factors affecting interior environment is outstanding and certified by the German Institute Ift Rosenheim.

		BS	BS		CLASSIC	
System Depth		77	mm	77	mm	
Min Face Height Frame - Sash		66	mm	89	mm	
Min Face Height Threshold - Sash	<u></u>	56	mm	-		
Min Face Width Middle Mullion	==	78	mm	154.5	mm	
Max Sash Height	ightharpoonup	2.400	mm	2.800	mm	
Max Sash Width	\longleftrightarrow	1.200	mm	1.600	mm	
Max Sash Weight	<u>A</u> kg	130	kg	200	kg	
Max Glass Thickness		46 or 32	mm mm	56	mm	

The **PERFORMANCE**

Create the maximum impact. Enjoy less frame and more of everything else; warmth, comfort, light and scenery.


CHARACTERISTIC	STANDARD		<u>VALUE</u>					
ENERGY								
Thermal Insulation Uf	EN ISO 10077-2		≥0.88	[Classic]				
			≥1.4	[BS]				
COMFORT								
Air Permeability	EN 12207	up to	4	[600Pa]				
Water Tightness	EN 12208	up to	E1200	[1.200Pa]				
Resistance to Wind Load	EN 12210	up to	C5 / B5	[2.000Pa]				



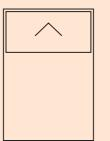
The **TYPOLOGIES**

ICONIC W77 Al² offers a plethora of construction solutions that will definitely exceed your expectations and deliver projects with unparalleled character.

SINGLE SASH WINDOWS



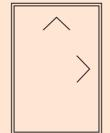
Fixed Window (square, round)



Fixed Window with Skylight



Opening Window

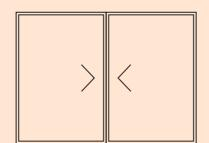


Tilt & Turn Window

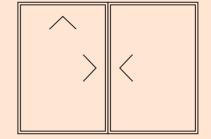


Top Hung Window

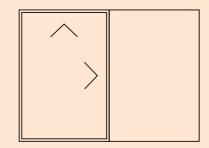
DOUBLE SASH WINDOWS



Opening Window

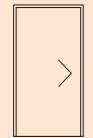


Tilt & Turn Window

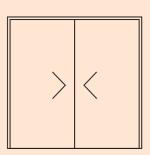


Tilt & Turn Window with Fixed

DOORS



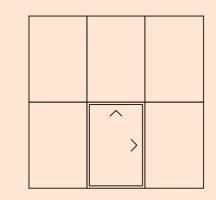
Single Door Inward Opening



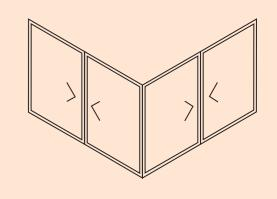
Double Door Inward Opening

Outward Opening Window

SPECIAL TYPOLOGIES



Window wall with Tilt & Turn Window



Angular construction

The FINISHINGS

The right choice of color may uplift the aesthetic result and add value to the building image, contributing, at the same time, to the well-being of everyday users.

There are 2 basic technologies developed for surface treatment. Powder Coating and Anodizing.

BUT if you want to achieve the ultimate combination of these 2 methods the solution is given by Pre-anodizing.



ELVIAL PRE-ANODIZING 2IN1

- // Zero waiting time
- // Spotless environment
- // Robotic handling

THIS IS WHAT **ELVIAL Pre-Anodizing 2in1 is all about.**

ELVIAL owns the first in Greece and one out of seven worldwide, fully automated serial pre-anodizing and powder coating lines.

ELVIAL Pre-Anodizing 2in1 facility is robotic. No human hand meddles with the materials; the production environment is free of dust and other aggravating factors.

The profiles are subdued to an electrochemical procedure identical to that of anodizing.

STRONGER THAN TIME. STRONGER THAN ELEMENTS.

The aluminum profiles are placed in an underground tunnel and submerged in a sulfuric acid solution. Pre-anodizing produces an anodic substrate on the surface of the aluminum profile that protects it from corrosion.

Then the profiles are serially painted, eliminating waiting time, whilst the pores on the aluminium surface of the profile are completely sealed.

Pre-anodized aluminum profiles are automatically categorized as Sea Proof Plus.

ELVIAL Pre-Anodizing 2in1 is uniquely combined with Class 2 Super Durable powder coatings.



36 INNOVATIVE TECHNOLOGIES_ ELVIAL PRE-ANODIZING 2IN1_ BE DIFFERENT

COLOR COLLECTION

Colors can be playful and eye catching. They can be soothing and encompassing. The hues and textures are of utmost importance because they highlight the design.

We form them keeping in mind prominent architects' preferences and international trends.

This is

ELVIAL COLOR COLLECTION

[Favorites_ Express and Favorites]

CLASS 2 SUPER DURABLE

Do the right choice.

Combine pre-anodizing with class 2 powder coating colours. Achieve maximum anti-corosion and radiance resistance, even under extreme sun light.

The super durable powder coatings are 3 times more resistant to sun radiation and render the profiles practically indestructible.

AMMOS.7047

AMMOS.7024 SAHARA.503 SAHARA.507 YW365F.GRIS 2150 SAHARA.509 MESOGEIOS.807 AMMOS.9010 MESOGEIOS.815 MESOGEIOS.809 FIND OUT MORE

YW356F.GRIS 2800



The COMBINATION

GO FOR A TOTAL LOOK WITH D77.HI²

Unlimited creativity meets maximum performance.

With a basic depth of 77mm, outstanding thermal insulation and certified RC3 security levels this door is supremely complimented by ICONIC W77 Al² windows and combines impeccable taste and exceptional quality.





ATTENTION TO DETAILS

- // Same level appearance Inside Out.
- II Ideal operation regardless the weather conditions, due to the incorporation of anti-distortion polyamides.

EXTRA FEATURES

- // Rollenband heavy duty hinges, customized for ELVIAL D77.HI² by Dr. Hahn Gemany.
- // An extended range of WINKHAUS locking solutions, providing RC3 anti-burglar resistance.

40

SUPPORT

WE ARE HERE FOR YOU

We always search for technology, for design and beyond that we search for excellence.

We collaborate as a strong team, in order to give you that.

We answer to technical or non-technical questions, we offer a wide range of products always having in mind that you control unique and demanding projects.

We act quickly and instantly because everything we do impacts on your customers; so you need to operate effectively.



ELVIAL FOR YOU

- // Technical manuals
- // dwg and BIM files
- // Section drawings
- Construction plans and structural calculations
- // Customized solutions in order to fit the specifications
- ${\it II}$ Certificates for Uf, wind loads, water tightness, air permeability

ELVIAL FOR YOUR CLIENTS

- // B2C brochures
- // Samples for colors in order to see and feel finishings and textures
- // Product boxes
- // Reference projects from our product collections

However all that matters in the end is the delivered quality.

ELVIAL has a certified network of partners, with extensive experience and excellent training that will complete projects in accordance with timelines and high quality standards.

INNOVATIVE TECHNOLOGIES_ ELVIAL PRE-ANODIZING 2IN1_ ELVIAL I² INSULATION TECHNOLOGY_ BE DIFFERENT.

ELVIQL



ΕN

GR

SR

